

SUBMITTAL COVER SHEET

PROJECT NAME						
LOCATION						
ARCHITECT						
ENGINEER						
CONTRACTOR						
SUBMITTED BY DATE						
	UNIT SUMMARY					
Quantity						
Unit Designation						
Model No.						
Total Cooling						
Sensible Cooling						
Air Ent. Evaporator						
Air Lvg. Evaporator						
Heating Input						
Heating Output						
CFM/ESP						
EER/SEER						
Electrical						
Minimum Ampacity						
MinMax. Breaker						
Net Unit Weight						
Accessory						
Catalog Form Number						
ACCESSORIES:	NOTES:					

SUBMITTAL SHEET FOR RH1T 2 TO 5 NOMINAL TON [7.3 TO 17.6 kW] AIR HANDLERS

UNIT DATA

COOLING PERFORMANCE

TOTAL CAPACITY* MBH [kW]	
SENSIBLE CAPACITY* MBH [kW]	
OUTDOOR DESIGN TEMP °F [°C] DB	
TOTAL SUPPLY AIR CFM [L/s]	
TEMP. OF AIR ENTERING EVAPORATOR COIL	
POWER INPUT REQUIREMENT kW	

HEATING PERFORMANCE

TOTAL CAPACITY* MBH [kW]
OUTDOOR DESIGN TEMP °F [°C] DB
TEMP. OF AIR ENTERING EVAPORATOR COIL °F [°C] DB
ELECTRIC HEAT CAPACITY kW
POWER INPUT REQUIREMENT kW (*uses blower motor heat)

SUPPLY AIR BLOWER PERFORMANCE

TOTAL AIR SUPPLY CFM [L/s]
TOTAL RESISTANCE EXTERNAL TO UNIT IWG
BLOWER SPEEDRPM
POWER OUTPUT REQUIREMENT BHP
MOTOR RATING HP [W]
POWER INPUT REQUIREMENT kW

ELECTRICAL DATA

POWER SUPPLY	Hz
TOTAL UNIT AMPACITY	AMPS
MINIMUM WIRE SIZE	AWG
MAXIMUM OVERCURRENT DEVICE FUSES/HACR BREAKER	AMPS

CLEARANCES

SERVICE ACCESS FRONT 24" [609.6 mm]

FEATURES FOR RH1T

- RH1T/RH2T feature a Constant Torque motor (ECM) which provides enhanced SEER performance with most Rheem outdoor units.
- Versatile 4-way convertible design for upflow, downflow, horizontal left and horizontal right applications.
- Factory-installed indoor coil.
- Sturdy cabinet construction with 1.0 inch [25.4 mm] offoil faced insulation for excellent sound and insulatingcharacteristics.
- Field-installed auxiliary electric heater kits provide exact heat for indoor comfort. Kits include circuit breakers which meet U.L. and cUL requirements for service disconnect.
- 11/2 ton [5.3 kW] through 5 ton [17.6 kW] models are between 421/2 to 57 inches [1080 to 1448 mm] tall and 22 inches [559 mm] deep.
- All models meet or exceed 330 to 400 CFM [156 to 189 L/s] per ton at .3 inches [.7 kPa] of external static pressure.
- Enhanced airflow up to .7" external static pressure.
- Evaporator is constructed of aluminum fins bonded to internally grooved aluminum tubing.
- Suitable for application in mobile homes.

[] Designates Metric Conversions

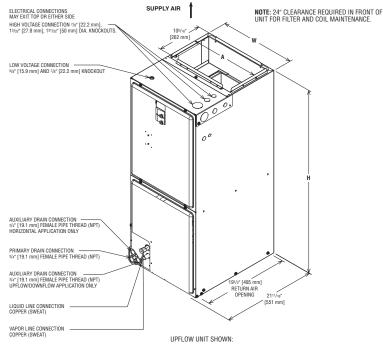






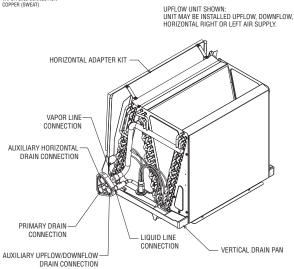


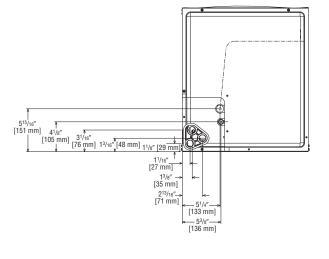




Return Air Opening Dimensions

Model Cabinet Size	Return Air Opening Width (Inches)	Return Air Opening Depth/Length (Inches)
17	15 ⁷ /8	193/4
21	193/8	193/4
24	227/8	193/4





- [] Designates Metric Conversions
- () Designates Unit with Double Coil Cabinet

Unit Dimensions & Weights

Model Size	Refrigerant Connections Sweat (In.) [mm] ID	Unit Width	Unit Height	Supply Duct	Air Flow CFM (Nom.) [L/s]		Unit Weight/Shipping Weight (Lbs.) [kg]	
RH1T	Liquid	Vapor	"W" In. [mm]	"H" In. [mm]		Lo	Hi	Unit With Coil (Max. KW)
2417ST	3/8 [9.53]	3/4 [19.05]	171/2 [445]	421/2 [1080]	16 [406]	600 [283]	800 [378]	92/106 [42/48]
3617ST	3/8 [9.53]	3/4 [19.05]	171/2 [445]	421/2 [1080]	16 [406]	1000 [472]	1200 [566]	96/110 [44/50]
3621HT	3/8 [9.53]	7/8 [22.23]	21 [533]	57 [1448]	191/2 [495]	1000 [472]	1200 [566]	137/149 [62/68]
3621MT	3/8 [9.53]	7/8 [22.23]	21 [533]	501/2 [1282]	191/2 [495]	1000 [472]	1200 [566]	126/142 [57/64]
4821MT	3/8 [9.53]	7/8 [22.23]	21 [533]	57 [1448]	191/2 [495]	1400 [661]	1600 [755]	139/151 [63/68]
4821ST	3/8 [9.53]	7/8 [22.23]	21 [533]	501/2 [1282]	191/2 [495]	1400 [661]	1600 [755]	128/144 [56/65]
4824ST	3/8 [9.53]	⁷ /8 [22.23]	241/2 [622]	501/2 [1282]	23 [585]	1600 [755]	_	142/160 [64/72]
6021ST	3/8 [9.53]	7/8 [22.23]	21 [533]	57 [1448]	191/2 [495]	1600 [755]	1725 [814]	139/151 [63/68]
6024ST	3/8 [9.53]	7/8 [22.23]	241/2 [622]	55 ¹ / ₂ [1410]	23 [585]	_	1800 [850]	159/176 [72/80]

Before proceeding with installation, refer to installation instructions packaged with each model, as well as complying with all Federal, State, Provincial, and Local codes, regulations, and practices.

Rheem Sales Company, Inc. P.O. Box 17010, Fort Smith, AR 72917

"In keeping with its policy of continuous progress and product improvement, Rheem reserves the right to make changes without notice."

PRINTED IN U.S.A. 7-15 QG FORM NO. X33-1557